

Aosta Valley Environmental Protection Agency

Evaluation of the noise exposure inside and outside late night premises: 2 studies in Aosta Valley

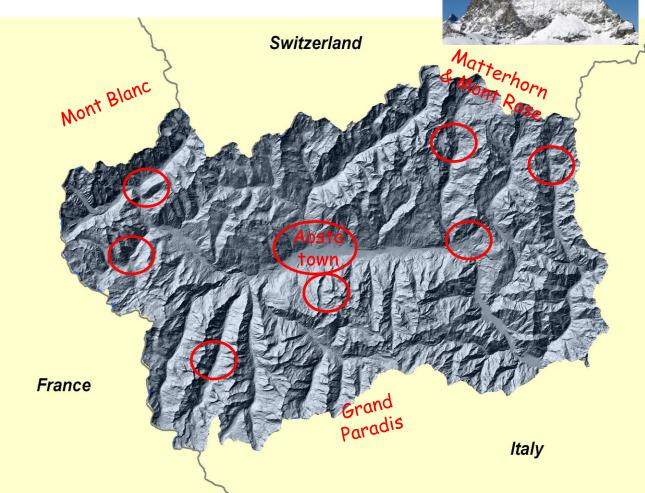
Christian Tibone, Filippo Berlier, Giovanni Agnesod, Marco Cappio Borlino, Christian Tartin, Daniele Grea





Territory involved in the studies





the smallest Italian region in the middle of the western Alps known by skiing, trekking and climbing lovers





Aosta Valley region

features

nocturnal life

The proximity of business activities and dwellings is very close

Life night start in the evening from about 20.30 until about 05.00

Many premises for dancing and music entertainement are placed in tourist locations

The actractivness of loud sound levels for customers

So high sound levels represent leisure and amusement for customers but they are a great nuisance for people living in the surroundings



Two different studies have been performed

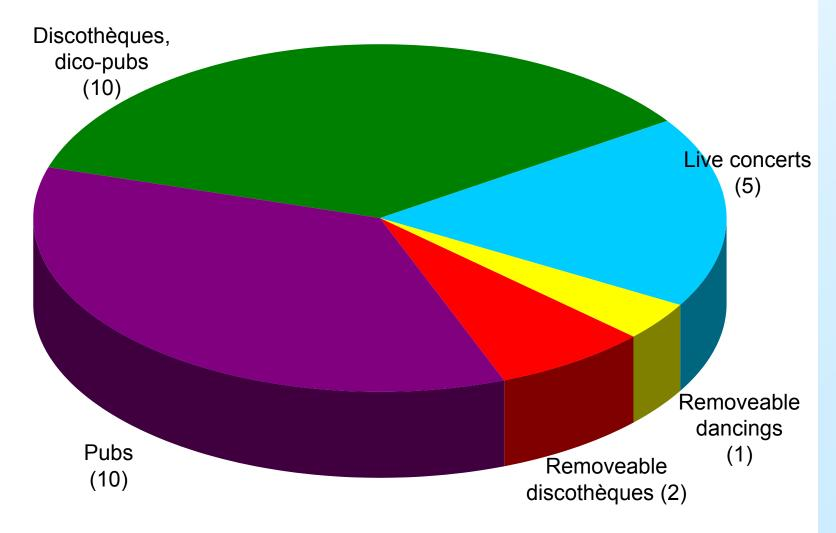
1) A measurements campaign of the sound levels inside nightclubs, supported by Aosta Valley Local Health Service

2) An analysis of the noise complaints that **ARPA** received from people living near the nightime entertainment places of the Aosta Valley






1.1) Premises investigated in measurements campaign







1.1) Premises investigated in measurements campaign







1.2) Measurements method



dosimeters used in order to allow the execution of the measurements hidden in order to render the operator undistinguishable from the other customers

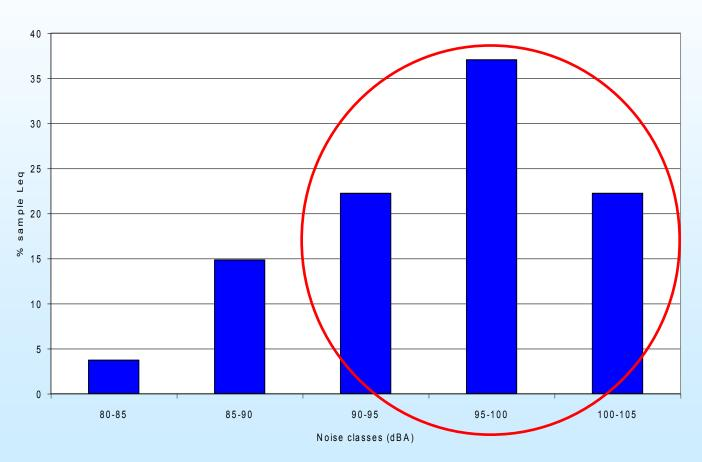


This particular metod was choosen because it was effective to estimate the noise exposure of young people inside premises



1.3) Data analysis and results

Distribution of measurements data in 5 dB noise classes on the basis of the usual LAeq parameter

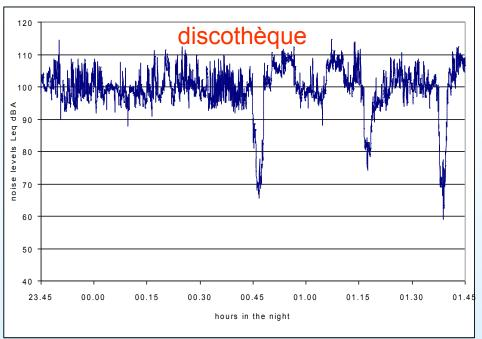


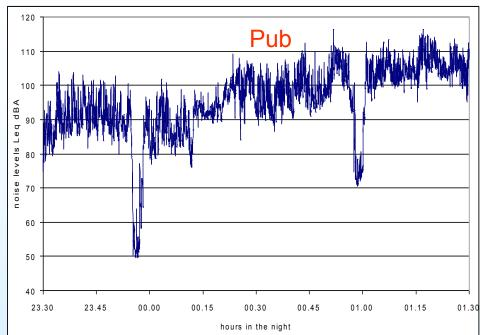
The distribution shows high noise levels (about 81% over 90 dBA)





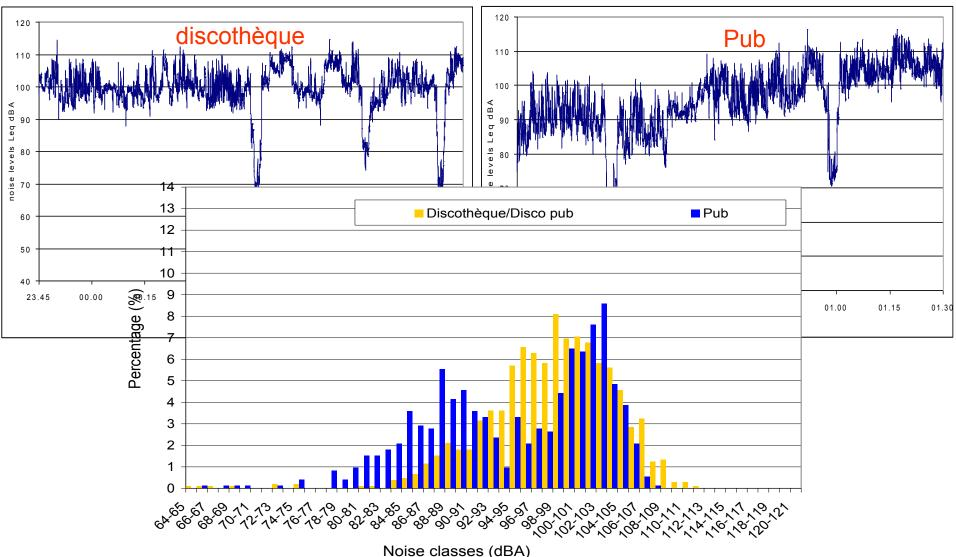
Sound levels comparison in two different type of premises (TH Leq 1")







Sound levels comparison in two different type of premises (TH Leq 1")







1.4) Others analysis applying to the young people exposed to music in night club the parameters introduced by the European directive 2003/10/CE concerning workers noise exposure:

Daily personal exposure level (LEX,8h)

$$LEX$$
, $8h = L_{AEQ,Te} + .0 Log_{10} \left(Te / T_0 \right)$ dBA

Te (measurement period) is the daily personal exposure period, in our case 3h **T0** is the normalization period corresponding to the 8 working hours

Noise Dose, percentage of time during which a person is exposed to a potentially dangerous noise level

$$DOSE = \P_{00} Te / T_0 - 10 \wedge \left[\P_{AEQ, Te} - Lc / q \right] dBA$$

T0 is the normalization period corresponding to the 8 daily working hours

Te is the variable period of a visitor personal exposure

Lc is the criterion level or the sound level producing a 100% dose; in the current Italian legislation criterion level is 87 dB(A) q is a the exchange rate constant (=10)



1.5) Results of evaluations on the exposure parameters

Personal daily exposure levels and dose evaluated considering 3 hours time exposure

Premise type	Average LAeq dB(A)	Daily LEX,8h dB(A)	Daily Dose Rif. 87 dB(A)
Pubs / Disco-pubs	98.9	94.7	588%
Discothèques	98.5	94.2	530%
Removeable discothèques	101.3	97.0	1002%
Removeable dancings	94.4	90.1	206%
Live concerts	96.9	92.6	366%

Personal daily exposure levels and dose evaluated on imagined scenarios of nocturnal life by young people

Weekly scenario	Weekly LEX,8h (40h) dB(A)	Weekly Dose with reference to 87 dB(A)
3 hours in pub 3 hours in discothèque	90.5	224%
4 hours in pub 2 hours of live concerts 3 hours in discothèque	91.9	312%
6 hours in pub 3 hours in removeable discothèque 4 hours in removeable dancing	93.9	490.8%



2) Analysis on noise complaints

2.1) Analysis method

All noise complaints data received since 1992 until june 2009 were examined and evaluated by source type

The larger part of this analysis involved music entertainment premises included meeting points such as bar, restaurants....

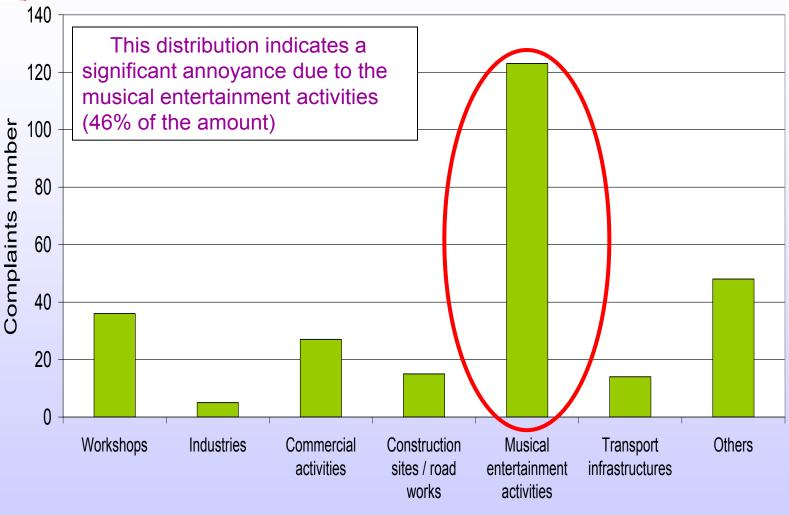
On these last:

- Territorial distribution of complaints was evaluated
- To evaluate if the seasonal activities were causing the complaints, the musical entertainment complaints were split in the two tourist periods: high season (winter and summer) and low season (spring and autumn)
- Percentage of night clubs overcoming law limits was computed





2.1) Results of the analysis

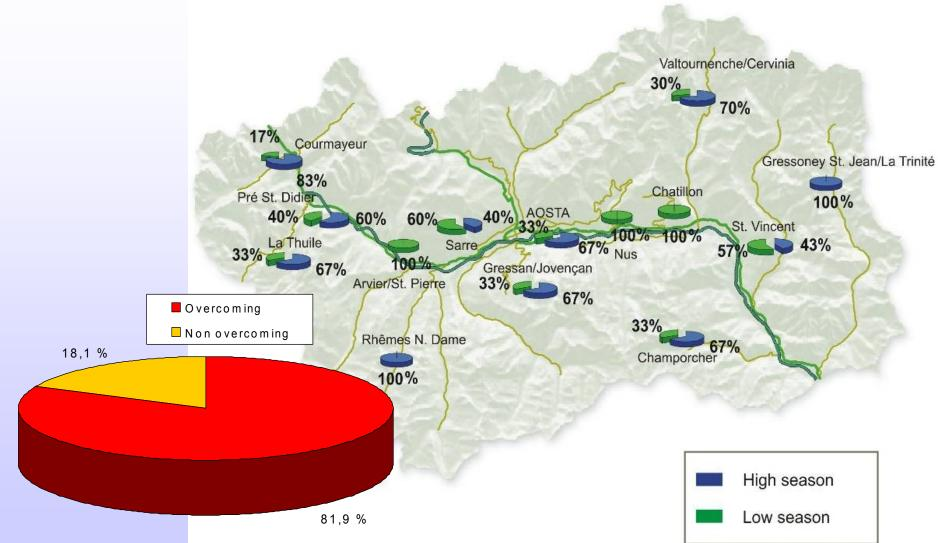


Noise source





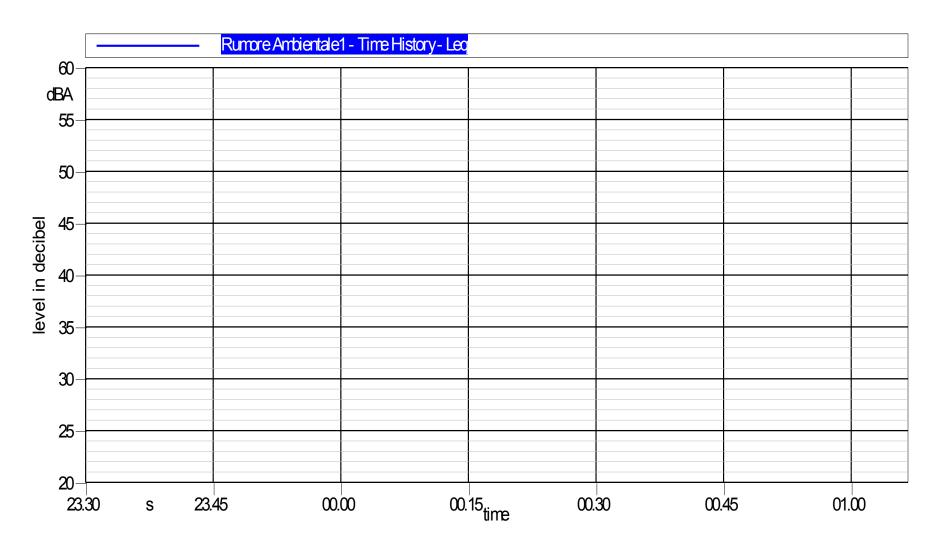
musical entertainment activities: territorial and seasonal noise complaints distribution







Example of measure made in a dwelling that has caused a surmount of law limits







Closing considerations

- This study has allowed the collection of first data on noise levels in night club on the specific request by the Aosta Valley Local Health service
- The European legislation that concerns workers protection has already extended its attention to all the music entertainment sector workers
- It would be suitable to expand this attention at the exposure of young people to high music levels in order to gain more information on the risk of relevant damage to hearing
- It's important to reduce the music level in these clubs in order to limit the annoyance towards the people living nearby







